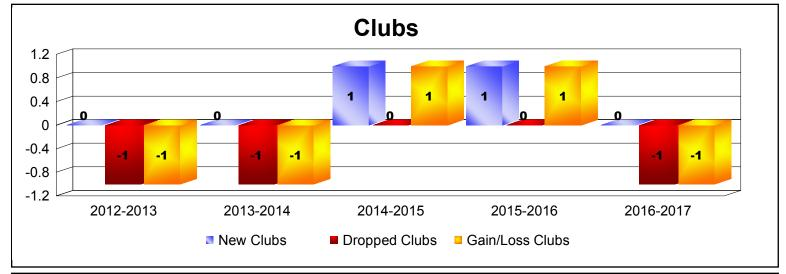
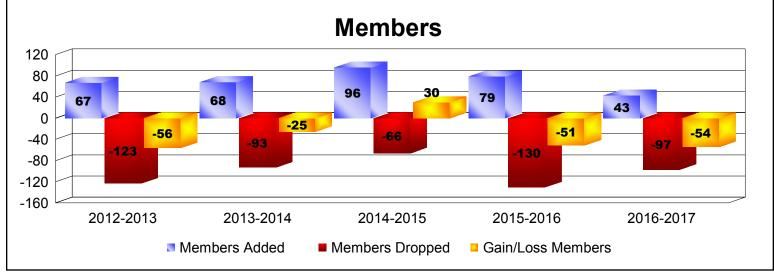
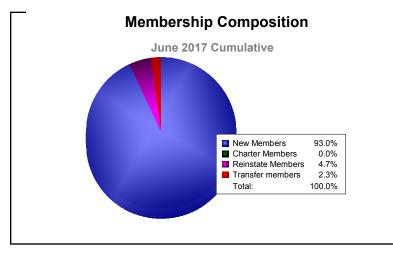
District 8 I

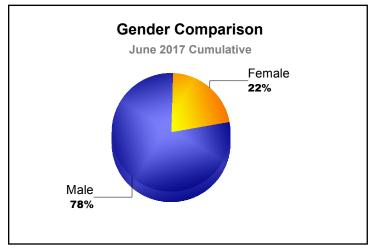
As of June 2017 Cumulative

Year	New Clubs	Dropped Clubs	Gain/ Loss Clubs	New Members	Charter Members	Reinstate Members	Transfer Members	Total Member Added	Total Members Dropped	Gain/ Loss Members
2012-2013	0	-1	-1	66	0	1	0	67	-123	-56
2013-2014	0	-1	-1	62	0	6	0	68	-93	-25
2014-2015	1	0	1	67	27	1	1	96	-66	30
2015-2016	1	0	1	52	24	3	0	79	-130	-51
2016-2017	0	-1	-1	40	0	2	1	43	-97	-54
Average	0	-1	0	57	10	3	0	71	-102	-31









MBR0065 Page 1 of 1 7/21/2017 12:52:30PM